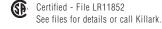
# CL/CLM/SOLB/TWCL/DS SERIES • FITTINGS PULLING ELBOW & DUCT SEAL • STANDARD AND HOSTILE LOCATIONS







# FEATURES-SPECIFICATIONS

#### **Applications**

 90° pulling elbows are used to accommodate pulling conductors through a sharp bend in the conduit system

## Features

- Designed for easier wire pulling
- Includes Cover and Gasket

### Material/Finish

Copper-free Aluminum

- (less than 4/10 of 1%)
- Electrostatically applied powder coating

HUB SIZE	ТҮРЕ		
1/2"	CL		
3/4"			
1"			
1/2"			
3/4"	CLM		
1"			
	SIZE 1/2" 3/4" 1" 1/2" 3/4"		

Raintight/concrete tight

#### PULLING ELBOWS FOR THINWALL CONDUIT®

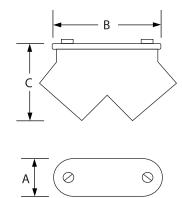
CATALOG NUMBER	HUB Size			
TWCL-1	1/2"			
TWCL-2	3/4"			

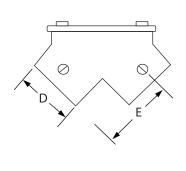
Duct Seal is a soft, non-hardening weather-proof compound, easily applied in all working temperatures. It is non-staining, can be painted, is an excellent moisture barrier for weather-sealing service entries, electrical cables, conduit ducts, etc.

DUCT SEAL		
CATALOG NUMBER	SIZE	
DS-1	1-lb.	
DS-5	5-lb.	

<sup>©</sup> Set screw	in each	hub
------------------------	---------	-----

DIMENSIONS							
SIZE	A	В	C	D	E		
1/2"	1-1/4" (32)	2-9/16" (65)	1-3/8" (35)	1-1/4" (32)	1-7/16" (37)		
3/4"	1-3/8" (35)	2-3/4" (70)	1-9/16" (40)	1-3/8" (35)	1-17/32" (39)		
1"	1-3/4" (44)	3-1/8" (79)	1-3/4" (44)	1-3/4" (44)	1-23/32" (44)		







F29